COCI2 100

Electrochemical Gas Sensor for Phosgene



3-electrode sensor for industrial safety applications

Class leading stability | Highly selective | Fast response | Very stable baseline

Performance Characteristics		
Measurement Range	0 - 100 ppm	
Sensitivity	40 ± 15 nA/ppm	
Response Time (T ₉₀)	≤ 150 s at 4 min gas exposure	
Baseline (in clean air)	< ± 10 nA	
Baseline (in clean air)	< ± 0.3 ppm*	
Linearity	< 10% of full scale	
Repeatability	< 2%	

^{*} at midpoint sensitivity

Operating Conditions	
Temperature Range	-40°C to +40°C*
Humidity Range	15% to 90% r.h. non-condensing
Pressure Range	800 – 1200 hPa
Recommended Load Resistor	0 Ohm
Bias Voltage	0 V
Recommended Orientation	sensor front pointing downwards or sidewards

^{*} Temporary exposure up to 50°C is acceptable (a few hours per week or a few days per year). Additional bump testing is recommended in case of extended exposure which will decrease lifetime.

Lifetime	
Long Term Output Drift	< 10% per 6 months
Expected Operating Life	> 15 months in air
Recommended Storage conditions	5 – 20°C in sealed container
Warranty	9 months from date of dispatch

Performance and lifetime data are based on conditions at 20°C, 50% r.h. and ambient pressure.

Available Formats	
Name Part Number Weight	Drawing
4S AN173400 ~4.6 g	far Label (6x10mm)
7S AN173700 ~6.9 g	Your Label (45x10mm)
Mini AN173000 ~2.4 g	lour Label loctomm)
Classic 4 pin AN173C00 ~3.1 g	Your Label (5xc 0mm)
Classic 8 pin compatible AN173B00 ~3.1 g	laur Label 6xt0mm)
Smart 8p with EPROM AN173800 ~3.1 g	Tour Label (5xc10mm)

IMPORTANT NOTE:

Connection should be made via PCB sockets only. Soldering to pins will render your warranty void.

Intrinsic Safety Data / PSDS		
Maximum o/c Voltage	< 1.3 V	
Maximum s/c Current	< 1.0 A	
Product Safety Datasheet (PSDS)	Organic Gel Electrolyte	

SAFETY NOTE

This sensor is designed to be used in safety critical applications. To ensure that the sensor and/or instrument in which it is used, are operating properly, it is a requirement that the function of the device is confirmed by exposure to target gas (bump check) before each use of the sensor and/or instrument. In stationary installations this needs to be repeated regularly according to national and local regulations. Failure to carry out such tests may jeopardize the safety of people and property.

Sensorix GmbH | $\underline{\text{www.sensorix.com}}$ | $\underline{\text{sales@sensorix.com}}$ | +49 228 763741-0

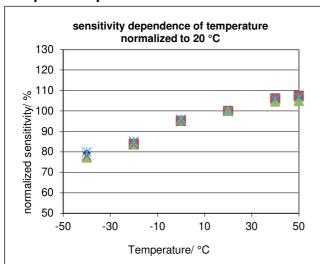


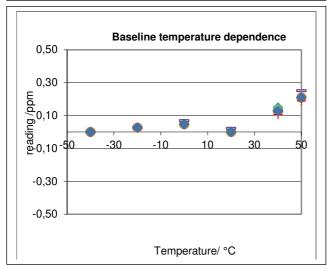
COCI2 100

Electrochemical Gas Sensor for Phosgene



Temperature performance





Temperature Coefficients		
Temperature	Sensitivity	Zero Current
-40 °C	79 %	0.0 ppm
-20 °C	84 %	0.0 ppm
0 °C	96 %	0.1 ppm
20 °C	100 %	0.0 ppm
40 °C	105 %	0.1 ppm
50 °C	106 %	0.2 ppm

Temperature data are taken from a typical batch.

Cross Sensitivity & Filter		
Gas concentration	Reading after 5 min	
Ammonia 100 ppm	0	
Carbon Monoxide 100 ppm	0	
Carbon Dioxide 5 %	0	
Chlorine 2 ppm	0.6 ppm	
Hydrogen 10000 ppm	0	
Hydrogen Chloride 10 ppm	13 ppm	
Isopropanol 600 ppm	0	
Nitrogen Dioxide 8 ppm	-2 ppm	
Nitric Oxide 15 ppm	0 ppm	
Hydrogen Sulfide 1 ppm	2 ppm	
Sulfur Dioxide 4 ppm	0.1 ppm	
Chemical Filter	None	

Signals below baseline are stated as 0

Whilst Sensorix cells are designed to be highly specific to the gas they are intended to measure, they will still respond to some degree to various other gases. The table above is not exclusive and other gases not included in the table may still cause a sensor to react. The cross-sensitivity values quoted are based on tests conducted on a small number of sensors. They are intended to indicate sensor response to gases other than the target gas. Sensors may behave differently with changes in ambient conditions and any batch may show significant variation from the values quoted. Therefore, interfering gases should not be used for calibration.

In the application note "COCl2 Bump Testing" Sensorix shows test results of the interfering gases hydrogen chloride, chlorine, and hydrogen sulfide. This application note is available via "sales@sensoric.com"

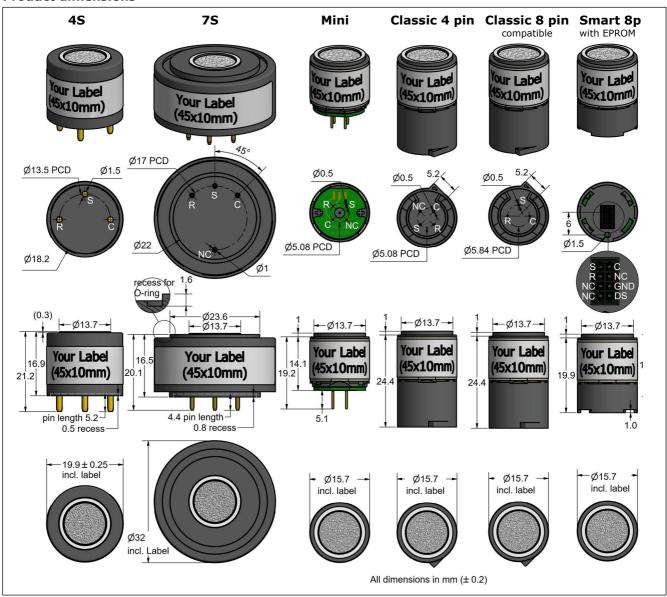


COCI2 100

Electrochemical Gas Sensor for Phosgene



Product dimensions



Poisoning

Sensorix cells are designed for operation in a wide range of environments and harsh conditions. However, it is important that exposure to high concentrations of solvent vapors is avoided, both during storage, fitting into instruments, and operation. When using sensors with printed circuit boards (PCBs), degreasing agents should be used before the sensor is fitted.

Recycling

At the end of the product's life, do not dispose of any electronic sensor, component or instrument in the domestic waste, but contact the instrument manufacturer or Sensorix for disposal instructions. Sensorix will take back sensors for professional recycling.

Every effort has been made to ensure the accuracy of this document at the time of printing. In accordance with the company's policy of continued product improvement Sensorix GmbH reserves the right to make product changes without notice. No liability is accepted for any consequential losses, injury or damage resulting from the use of this document or from any omissions or errors herein. The data is given for guidance only. It does not constitute a specification or an offer for sale. The products are always subject to a program of improvement and testing which may result in some changes in the characteristics quoted. As the products may be used by the client in circumstances beyond the knowledge and control of Sensorix GmbH, we cannot give any warranty as to the relevance of these particulars to an application. It is the clients' responsibility to carry out the necessary tests to determine the usefulness of the products and to ensure their safety of operation in a particular application.

Performance characteristics on this data sheet outline the performance of newly supplied sensors. Output signal can drift below the lower limit over time.

Sensorix GmbH | $\underline{www.sensorix.com}$ | $\underline{sales@sensorix.com}$ | +49 228 763741-0

