# N2H4 1

### Electrochemical Gas Sensor for Hydrazine



3-electrode sensor for industrial safety applications

Class leading stability | Highly selective | Fast response | Stable baseline

Performance Characteristics			
Measurement Range	0 - 1 ppm		
Sensitivity	1500 ± 600 nA/ppm		
Response Time (T <sub>90</sub> )	≤ 120 s at 4 min gas exposure		
Baseline (in clean air)	< ± 15 nA		
Baseline (in clean air)	< ± 0.01 ppm*		
Linearity	< 10% of full scale		
Repeatability	< 2%		

<sup>\*</sup> at midpoint sensitivity

Operating Conditions	
Temperature Range	-10°C to +40°C*
Humidity Range	15% to 90% r.h. non-condensing
Pressure Range	800 – 1200 hPa
Recommended Load Resistor	1500 Ohm
Bias Voltage	0 V
Recommended Orientation	sensor front pointing downwards or sidewards

<sup>\*</sup> Temporary exposure up to 50°C is acceptable (a few hours per week or a few days per year). Additional bump testing is recommended in case of extended exposure which will decrease lifetime.

Lifetime		
Long Term Output Drift	< 10% per 6 months	
Expected Operating Life	> 15 months in air	
Recommended Storage conditions	5 – 20°C in sealed container	
Warranty	9 months from date of dispatch	

Performance and lifetime data are based on conditions at 20  $^{\circ}\text{C},\,50\%$  r.h. and ambient pressure.

<b>Available Formats</b>	
Name Part Number Weight	Drawing
<b>4S</b> AN181400 ~4.6 g	Our Label (6x10mm)
<b>7S</b> AN181700 ~6.9 g	Your Label (45x10mm)
<b>Mini</b> AN181000 ~2.4 g	(our Label (ox 10mm)
Classic 4 pin AN181C00 ~3.1 g	Your Label (65x10mm)
Classic 8 pin compatible AN181B00 ~3.1 g	four Label Sociomm)
<b>Smart 8p</b> with EPROM AN181800 ~3.1 g	Your Labd (8xx10mm)

#### **IMPORTANT NOTE:**

Connection should be made via PCB sockets only. Soldering to pins will render your warranty void.

Intrinsic Safety Data / PSDS		
Maximum o/c Voltage	< 1.3 V	
Maximum s/c Current	< 1.0 A	
Product Safety Datasheet (PSDS)	organic gel electrolyte	

#### SAFETY NOTE

This sensor is designed to be used in safety critical applications. To ensure that the sensor and/or instrument in which it is used, are operating properly, it is a requirement that the function of the device is confirmed by exposure to target gas (bump check) before each use of the sensor and/or instrument. In stationary installations this needs to be repeated regularly according to national and local regulations. Failure to carry out such tests may jeopardize the safety of people and property.

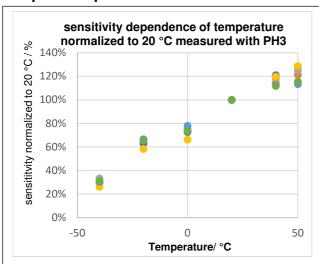


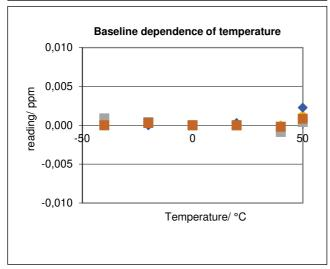
# N2H4 1

### Electrochemical Gas Sensor for Hydrazine



#### **Temperature performance**





Temperature Coefficients		
Temperature	Sensitivity	Zero Current
-40 °C	30 %	0.000 ppm
-20 °C	64 %	0.001 ppm
0 °C	73 %	0.000 ppm
20 °C	100 %	0.000 ppm
40 °C	116 %	-0.001 ppm
50 °C	122 %	0.005 ppm

Temperature data are taken from a typical batch. Hydrazine condenses at 11°C, the sensor itself will operate down to -40°C, but hydrazine may not be present as gas at -40°C.

Cross Sensitivity & Filter		
Gas concentration	Reading after 5 min	
Arsine 1 ppm	1.3 ppm	
Carbon Monoxide 100 ppm	0	
Carbon Dioxide 5000 ppm	0	
Chlorine 1 ppm	-0.8 ppm	
Hydrogen 10000 ppm	0	
Hydrogen Sulfide 10 ppm	2 ppm	
Isopropanol 600 ppm	0	
Nitrogen Dioxide 8 ppm	-2,6 ppm	
Phosphine 0,8 ppm	1,5 ppm	
Sulfur Dioxide 4 ppm	0.1 ppm	
Chemical Filter	None	

Signals below baseline are stated as 0

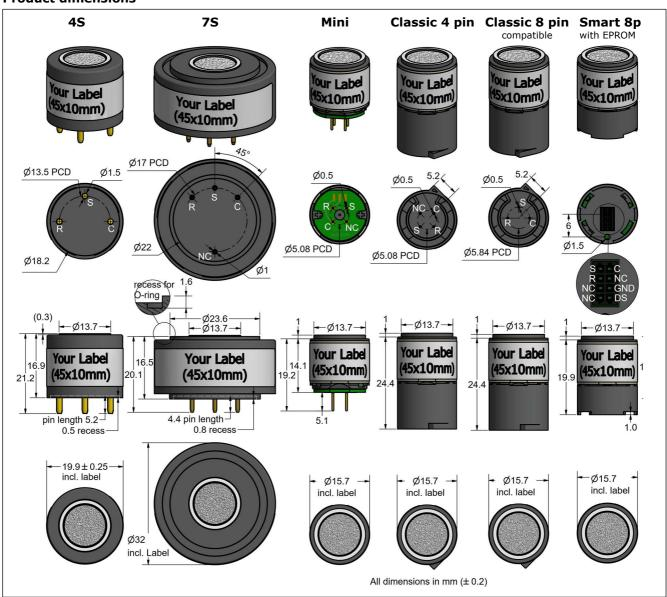
Whilst Sensorix cells are designed to be highly specific to the gas they are intended to measure, they will still respond to some degree to various other gases. The table above is not exclusive and other gases not included in the table may still cause a sensor to react. The cross-sensitivity values quoted are based on tests conducted on a small number of sensors. They are intended to indicate sensor response to gases other than the target gas. Sensors may behave differently with changes in ambient conditions and any batch may show significant variation from the values quoted. Therefore, interfering gases should not be used for calibration.

# N2H4 1

### Electrochemical Gas Sensor for Hydrazine



#### **Product dimensions**



#### **Poisoning**

Sensorix cells are designed for operation in a wide range of environments and harsh conditions. However, it is important that exposure to high concentrations of solvent vapors is avoided, both during storage, fitting into instruments, and operation. When using sensors with printed circuit boards (PCBs), degreasing agents should be used before the sensor is fitted.

#### Recycling

At the end of the product's life, do not dispose of any electronic sensor, component, or instrument in the domestic waste, but contact the instrument manufacturer or Sensorix for disposal instructions. Sensorix will take back sensors for professional recycling.

Every effort has been made to ensure the accuracy of this document at the time of printing. In accordance with the company's policy of continued product improvement Sensorix GmbH reserves the right to make product changes without notice. No liability is accepted for any consequential losses, injury or damage resulting from the use of this document or from any omissions or errors herein. The data is given for guidance only. It does not constitute a specification or an offer for sale. The products are always subject to a program of improvement and testing which may result in some changes in the characteristics quoted. As the products may be used by the client in circumstances beyond the knowledge and control of Sensorix GmbH, we cannot give any warranty as to the relevance of these particulars to an application. It is the clients' responsibility to carry out the necessary tests to determine the usefulness of the products and to ensure their safety of operation in a particular application.

Performance characteristics on this data sheet outline the performance of newly supplied sensors. Output signal can drift below the lower limit over time.

